FUZE WASH FR





480W Full Spectrum RGBMA LED Framing Wash Fixture

DATA SHEET



KEY FEATURES

480W Full Spectrum RGBMA LED Engine Up to 15,000 Total Lumen Fixture Output @ 6,500K CRI up to 92 Internal 4-Blade Framing Module Variable Frost and Iris for advanced beam control Wide Zoom Range from 9° to 60° Variable 16-bit Dimming Curve Modes **CMY** Emulation Virtual Color Correction Green/Magenta Shift

The FUZE WASH FR™ is an automated LED Fresnel wash fixture designed for theater, television, events and a wide array of other precision lighting applications. A High-CRI engine utilizes a 5-color homogenized LED array consisting of Red, Green, Blue, Mint, and Amber sources. The carefully tuned LEDs ensure accurate color reproduction while delivering a powerful output of up to 14,000 lumens and maximum CRI of 92. Virtual color temperature, Magenta / Green adjustment plus CMY emulation provide the designer with immediate access to the impressive LED color array.

The **FUZE WASH FR** is designed for any application where an automated Fresnel fixture with outstanding and impactful colors, a wide zoom range and framing beam control with a soft field is required.



FUZE WASH FR





480W Full Spectrum RGBMA LED Framing Wash Fixture

SOURCE

480W 6,500K RGBMA (Red, Green, Blue, Mint, Amber) LED Engine

30,000 Hour Average LED Life* *Test lab conditions. May vary depending on several factors including but not limited to: Environmental Conditions, Power/Voltage, Usage Patterns (On-Off Cycling), Control, and Dimming.

PHOTOMETRIC DATA

15,000 Total Lumen Fixture Output **CRI 92** Zoom Range 9° - 60° Beam Angle 8.2° - 50.3° Field Angle 13° - 62.4°

EFFECTS

Motorized Zoom 4 Rotating Full Blackout Framing Blades, +/-60 Index Variable Frost Filter Iris Variable 16-bit Dimming Curve Modes High Speed Electronic Shutter and Strobe Pan Angle: 540° / 630° Tilt Angle: 270°

COLOR

RGBMA Color Array CMY Emulation Variable CCT 2400K - 8500K Green/Magenta Shift Virtual Gel Swatch Book

CONTROL / CONNECTIONS

4 DMX Channel Modes (RGBMA 29 / 47) (CMY 27 / 4316-bit Pan, Tilt, and Dimming Control DMX Adjustable LED Frequency DMX, RDM Protocol Support 4 Button Touch Control Panel Full Color 180° Reversible LCD Menu Display Locking 5pin XLR Connector In/Out Locking IP65 Power Connector Power In/Out USB Connection (Firmware Updates) With Wired Digital Communication Network

SIZE / WEIGHT

Length: 16.06" (408mm) Width: 10.08" (256mm) Vertical Height: 26.74" (679mm) Weight: 62 lbs. (28.1kg)

ELECTRICAL / THERMAL

AC 100-240V - 50/60Hz Max Power Consumption 631W 14°F to 113°F (-10°C to 45°C) BTU/hr (+/- 10%) 2151.71

APPROVALS / RATINGS

CE | cETLus | IP20





ORDERING INFORMATION

SKU (US)	SKU (EU)	DESCRIPTION
FUZ501	12370002247	Fuze Wash FR





Specifications are subject to change without notice ©Elation Professional 07/24/2023 Elation Professional USA | 6122 S. Eastern Ave. | Los Angeles, CA. 90040 323-582-3322 | 323-832-9142 fax | www.elationlighting.com | info@elationlighting.com

Elation Professional B.V. | Junostraat 2 | 6468 EW Kerkrade, The Netherlands +31 45 546 85 66 | +31 45 546 85 96 fax | www.elationlighting.eu | info@elationlighting.eu

SPECIFICATIONS

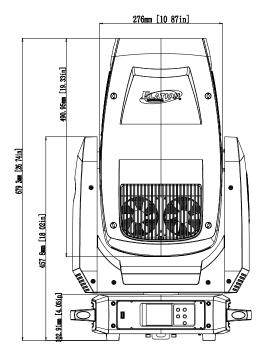


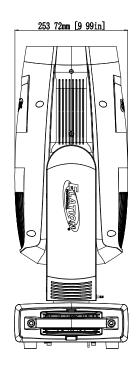


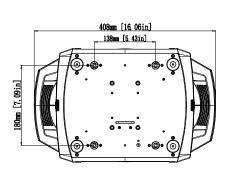


480W Full Spectrum RGBMA LED Framing Wash Fixture

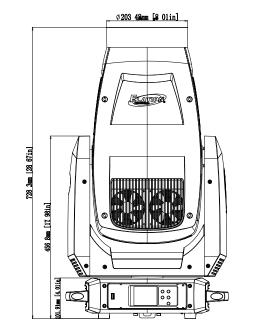
UNIT DIMENSIONS (NO SNOOT)

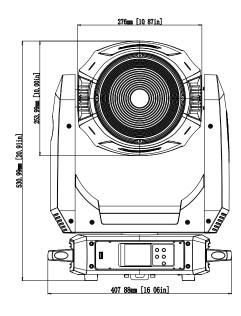


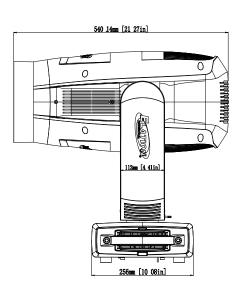




UNIT DIMENSIONS (W/ SNOOT)









Specifications are subject to change without notice ©Elation Professional 07/24/2023 Elation Professional USA | 6122 S. Eastern Ave. | Los Angeles, CA. 90040 323-582-3322 | 323-832-9142 fax | www.elationlighting.com | info@elationlighting.com